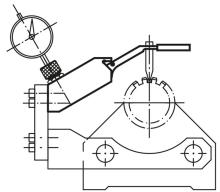


Item description/product images





# **Description**

#### Material:

Steel.

#### **Version:**

Black oxidised.

#### Note:

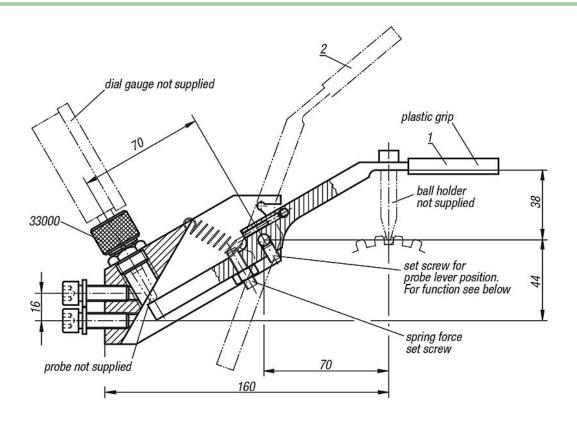
- 1 =Probe lever in test position
- 2 = Probe lever at rest, engaged

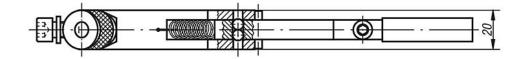
Suitable ball holder see 32205. Dial gauges see 32540 and 32542. Probe inserts see 33040 up to 33052.

© norelem www.norelem.com

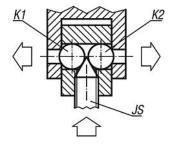


Drawings





## Setting the probe lever position



Screwing the set screw (15) in forces the balls K1 and K2 apart and presses them against the walls enabling play-free adjustment.

## Overview of items

Order No.	Dimensions
33202-070	see drawing

© norelem www.norelem.com

# 33202 Measuring element for gear wheels



Overview of items

© norelem www.norelem.com 3/3