tem description/product images



Description

Material:

Housing high-strength aluminium. Stop system steel.

Version:

Housing anodised. Stop system hardened and black oxidised.

Note:

Maintenance-free pneumatic linear modules with recirculating ball bearing guide and load capacity of max. 30 N. Control by 4/2 or 5/2 directional valve. Pneumatic drive, 4-8 bar, constant, filtered (10 μ m), dried, oiled or unoiled. Compressed air connection M5.

Modules of the same size can be combined with one another without adapter plates via the precise centring system by means of centring rings 20240. The position of the stop system is variable.

Repeat accuracy ±0.01 mm.

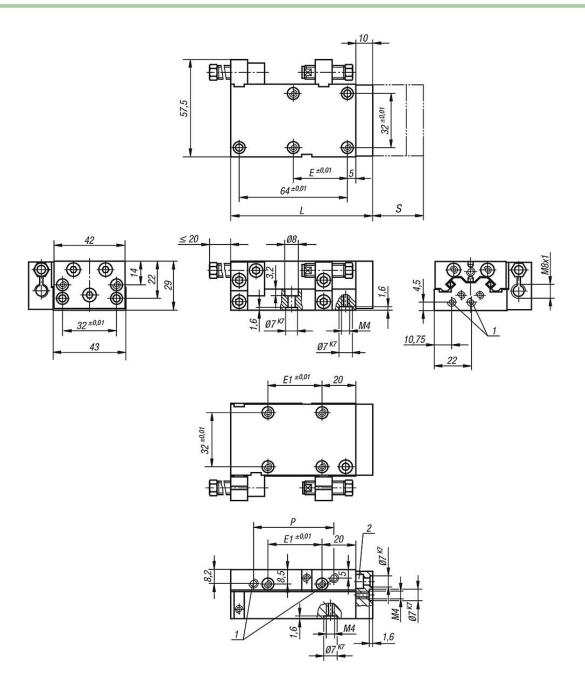
Accessory:

See table for shock absorbers and proximity switches.

Drawing reference:

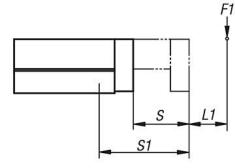
1) compressed air connections

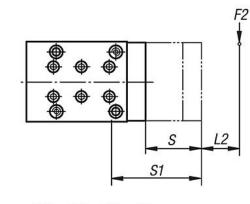
2) counterbore for socket head screw ISO 4762-M4

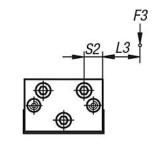


Drawings

Load data





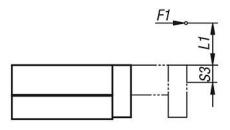


 $M1 = (S1 + L1) \times F1$

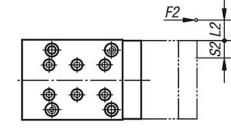
 $M2 = (S1 + L2) \times F2$

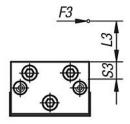
 $M2 = (S2 + L2) \times F2$

 $M3 = (S2 + L3) \times F3$



 $M1 = (S3 + L1) \times F1$





 $M3 = (S3 + L3) \times F3$

M1 _{eff}	M2 _{eff}	M3 _{eff}	<1
M1 _{zul}	$M2_{zul}$	M3 _{zul}	21

Calculating the lifespan:

$$L = \left(\frac{M_{zul}}{M_{eff}}\right)^3 \! x \; 10^5$$

Overview of items

Order No.	Size	E	E1	L	Р	Travel S	Piston force at 6 bar (N)	Retraction force at 6 bars (N)	Cylinder Ø	Air consumption per cycle at 6 bar (ccm)
20034-4020	4	1 x 32	1 x 32	84	47,5	20	33	45	12	4
20034-4060	4	3 x 32	2 x 32	124	78,5	60	33	45	12	15
20034-4090	4	4 x 32	3 x 32	164	110,5	90	33	45	12	28

Overview of items

Order No.	Size	M1	M2	M3	S1	S2	S3
		Nm					
20034-4020	4	12	12	17	29 + S/2 (travel)	9	13
20034-4060	4	18	18	23	44 + S/2 (travel)	9	13
20034-4090	4	25	25	29	59 + S/2 (travel)	9	13