

#### Item description/product images









## **Description**

## **Product description:**

Push button latches are used for replacing and locking fixtures or hatches quickly and easily.

Toolless clamping shortens setup times.

#### Material:

Housing and push button stainless steel.

## Version:

Housing and push button bright.

#### Note:

Form A for plate thickness 3 to 10 mm.

Form B for plate thickness 3 to 27 mm.

A gap of more than 0.1 mm appears between the plates if the retaining force is exceeded.

## Type of operation:

Press the latch over the clamping pin without pressing the knob. The latch is now locked.

To release, press the button and pull the latch off.

#### **Application:**

Mounting option A in combination with spacer rings, for plate thickness 3 to 10 mm. Mounting option B for plate thickness 10 to 27 mm.

#### Attention:

The specified pull-out forces apply only in combination with clamping pin 03192-25.

## Accessory:

Spacer rings 03192-20.

Clamping pins 03192-25.

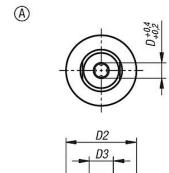
## **Drawing reference:**

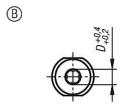
1) plate

© norelem www.norelem.com

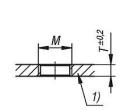


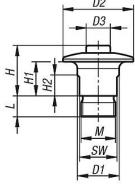
# Drawings

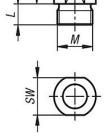




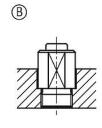


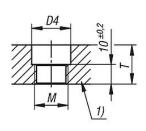






H







Order No.	Form	Version 1	D	D1	D2 D	3 D	4 H	H1	H2	L	M	SW	T	Holding force	Clamping force	Shearing force kN	Pullout force F kN	Temperature resistance
																		10010141100
03192-15-11	Α	with head	6	19	32 1	1 -	23	15,5	8,5	9,5	M16X1	17	3	100	6	1,1	0,25	≤180 °C
03192-15-12	В	without head	6	-	19 1	1 20	0 23	19,5	-	9,5	M16X1	17	10-27	100	6	1,1	0,25	≤180 °C